










- **ANNIVERSARY** patch will be displayed on the bottom center of the banner, horizontally center on the golden border.
- Only one anniversary patch will be displayed on the banner.
- <u>See Below</u>

CHAPTER NAME



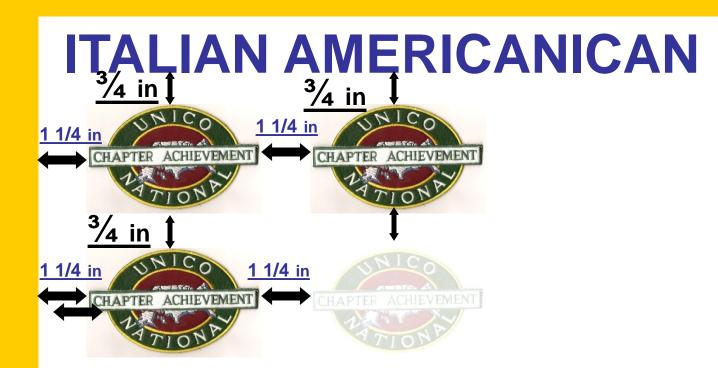


- <u>SCHOLARSHIP</u> patch will be displayed on the top center of the large logo, and below the wording <u>ITALIAN AMERICAN SERVICE</u> <u>ORGANIZATION</u>
- Only one <u>SCHOLARSHIP</u> patch will be displayed on the banner.
- <u>See Sample</u>






CHAPTER ACHIEVEMENT patch will be displayed on the left side of the banner, ³/₄ inch below the wording <u>ITALIAN</u> <u>AMERICAN SERVICE ORGANIZATION</u> and 1 ¹/₄ inch from the golden border Additional <u>CHAPTER ACHIEVEMENT</u> patch will be displayed in a 2 column manner 1 ¹/₄ inch on the right of the previous patch, and other additional will be displayed 3/4 inch below the others from left to right order. See Sample





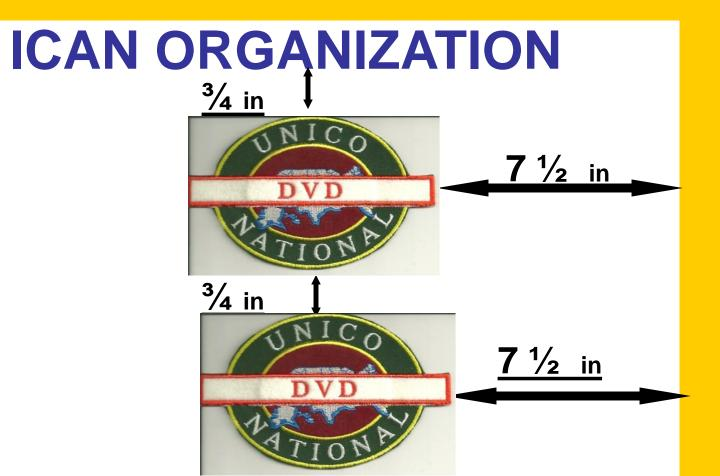
- HONOR CHAPTER patch will be displayed on the right side of the banner, ³/₄ inch below the wording ITALIAN AMERICAN SERVICE ORGANIZATION and ³/₄ inch from the golden border
- Additional <u>HONOR CHAPTER</u> patch will be displayed ³/₄ inch below the previous patch
- <u>See Sample</u>

ICAN ORGANIZATION






- **DVD** patch will be displayed on the right side of the banner, ³/₄ inch below the wording <u>ITALIAN AMERICAN SERVICE</u> ORGANIZATION and ³/₄ inch from the <u>HONOR CHAPTER</u> patch.
- If chapter does not have the <u>HONOR CHAPTER</u> patch awarded than the <u>DVD</u> patch will be displayed 7 ¹/₂ inch from the gold border.
- Additional <u>DVD</u> patch will be displayed 1 half inch below the previous patch.
- <u>See Sample</u>






- <u>SCRAPBOOK</u> patch will be displayed on the right side of the banner, ³/₄ inch below the wording <u>ITALIAN AMERICAN</u> <u>SERVICE ORGANIZATION</u> and ³/₄ inch from the <u>HONOR CHAPTER</u> patch.
- If chapter does not have the <u>HONOR CHAPTER</u> patch awarded than the <u>SCRAPBOOK</u> patch will be displayed 7 ¹/₂ inch from the gold border.
- Additional <u>SCRAPBOOK</u> patch will be displayed 1 half inch below the previous patch.
- <u>See Sample</u>





- **ANNIVERSARY** patch will be displayed on the bottom center of the banner, horizontally center on the golden border.
- Only one **ANNIVERSARY** patch will be displayed on the banner.
- <u>See Below</u>

CHAPTER NAME





- **DISASTER RELIEF** patch will be displayed on the bottom LEFT of the banner,1 ¼ in. to the right of the vertical golden border and ¾ in. above the bottom golden border.
- Only one **<u>DISASTER RELIEF</u>** patch is authorized to be displayed on the banner.
- <u>See Below [design no to scale]</u>





- **CANCER RESEARCH** patch will be displayed on the bottom RIGHT of the banner,1 ¼ in. to the left of the vertical golden border and ¾ in. above the bottom golden border.
- Only one <u>CANCER RESEARCH</u> patch is authorized to be displayed on the banner.
- <u>See Below [design no to scale]</u>

CHAPTER NAME





- Proper laid out of all current issued patches.
- If not sure on how to display your patches, sent a list of the ones awarded to your chapter to:
 Standardization Committee Chair at UNICO National Office.



"Sample how to display patches"



"Other samples how properly display patches"





"Other samples how properly display patches"

